



# Table of contents.

The Dethleffs Globetrail Advantage page
Overviewpage
<b>Your living room on wheels</b> page
Three bathroom types – something for everyone page
Sweet dreams page
<b>Refined to perfection</b> page
<b>The design</b> page
<b>Equipment highlights</b> page
Our special extras page
The family-friendly Globetrail page
It's a perfect fit page

#### Arist Dethleffs invents caravanning in 1931.

Determined to make sure his family could always join him on his business trips, Arist Dethleffs invented the first "camper car" - and at the same time, a completely new type of holiday. In so doing, the horsewhip and ski pole manufacturer pioneered a success story that continues to this day.

> Not without my family!



#### An idea enters mass production.

Wherever the Dethleffs family appears with their caravan, curious onlookers surround it. The prototype meets with great interest and thus attracts more and more followers. The idea becomes a company - the company becomes an entire leisure and holiday industry.



ARIST DETHLEFFS TRANSFORMED AN IDEA INTO A MOVEMENT. HIS TRAILBLAZING FRAME OF MIND LIVES ON AT DETHLEFFS, INSPIRING MILLIONS IN THE DECADES THAT FOLLOWED.



#### 90 years of experience, reliability & service.



#### Welcome to the Dethleffs feeling.

A Dethleffs motorhome feels right from the moment you lay eyes on it. Because the quality of our products is just as appealing as the price. With "service" that means doing whatever it takes to provide our customers with unique mobile holiday experiences. And a product range that offers the right vehicle for every individual situation and requirement.

#### A pioneering spirit that shapes the future.

Dethleffs develops and builds caravans and motorhomes at its "Isny im Allgäu" location.

However, other vehicles are also manufactured there. For over 17 years, Dethleffs has also built camping conversions for camper vans and urban campers at this factory – with a professional approach and the finest craftsmanship.


Dethleffs caravans, motorhomes, camper vans and urban campers are characterised not only by the highest quality standards, first-class workmanship and customised equipment. Without exception, they also ensure greater enjoyment on the road and a relaxing camping holiday.



for unique holiday experiences on wheels.


# We build quality.

Over the last 17 years, we have produced over 60,000 camper vans that embody the finest Allgäu craftsmanship. Designed by experienced engineers, built by master craftspeople. With sophisticated details and clever solutions that are testimony to our tireless dedication and prove, time and again, that Dethleffs vehicles are built by campers for campers!













# The Dethleffs Globetrail series.

Dethleffs has been in the leisure vehicle business for over 90 years. Over the past two decades, more than 60,000 camper vans were designed, developed and built in Isny alone. The Dethleffs Globetrail is the result of this vast experience. It contains everything a modern camper van needs:





# The choice is yours.

Your search is over. A total of 14 layouts, three different chassis types in three different lengths, and no fewer than five different bathrooms provide a freedom of choice that only a few manufacturers can offer.



540 DR Classic



600 DF Classic



600 DK Classic



600 DR Classic



640 EK Classic



640 ER Classic



540 DR Advantage



600 ER Advantage



600 DS Advantage



600 DR Advantage

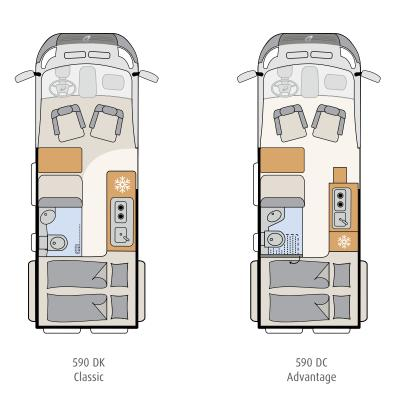


640 ES Advantage



640 ER Advantage









## The equipment lines.

From old-school camping to comfortable glamping – if you're looking for a well-equipped vehicle with all the essentials, you'll find exactly what you need in the Classic Line. For a more individual look, choose the Advantage Line with its even more generous standard specification and expanded choice of interior designs and optional equipment.



- + The Globetrail for beginners. Attractively priced with a practical standard specification
- + Attractive and functional equipment packages
- Pleasant, simple interior design
- + Customisation options via accessories



- + Extensive standard specification for experienced campers
- + Exclusive additional equipment is already included
- + Various interior designs and furniture decors





# The Dethleffs Globetrail Classic.



Your holiday home with up to five berths (with optional pop-up roof and additional guest bed)

All the equipment you need for your holiday at an attractive basic price

Depending on the layout: ergonomic kitchen arrangement or an unobstructed line of sight in the living area – something for every customer

Choice of three bathroom types (fixed bathroom, compact bathroom, centre bathroom)

Exterior stickers in an attractive Dethleffs design

Rear shelf unit to store everything you will need on arrival at the campsite

Overhead lockers: all-round overhead lockers (including at the rear) provide extra storage space

The practical lashing rings (lashing rails are optional) let you safely **transport bicycles** and larger items

TV preparation and cable preparation for reversing camera

Midi Heki (70×50) in seating area







Dethieffs

## Overview.



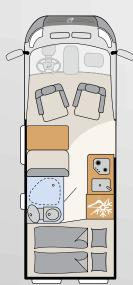


Length/width/height (cm): Bed (cm): Bathroom type: Pop-up roof:

Front extension: Chassis:

Interior:

599/205/265 Double bed 197 × 154 – 140 Fixed bathroom Option Not possible Fiat / Citroën Hygge





#### 600 DK

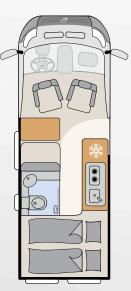
Length/width/height (cm):

Bed (cm): Bathroom type: Pop-up roof:

Front extension:

Chassis: Interior:

599/205/265 Double bed 197×157-140 Compact bathroom Option Not possible Fiat / Citroën Hygge







#### 640 EK

Length/width/height (cm): Bed (cm):

Bathroom type: Pop-up roof:

Front extension: Chassis:

Interior:

636/205/265 Single beds 195-179×197 Compact bathroom Option Not possible Fiat / Citroën Hygge



#### **540 DR**

Length/width/height (cm):

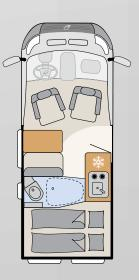
Bed (cm): Bathroom type: Pop-up roof:

Front extension:

Chassis: Interior:

541/205/265 Double bed 197×132-118 Centre bathroom Option Not possible Fiat / Citroën

Hygge







#### 600 DR

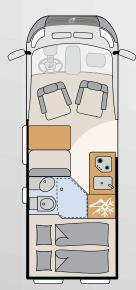
Length/width/height (cm): Bed (cm):

Bathroom type: Pop-up roof:

Front extension:

Chassis: Interior:

599/205/265 Double bed 197×157 Compact bathroom Option Not possible Fiat / Citroën Hygge



#### **640 ER**

Length/width/height (cm):

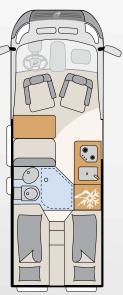
Bed (cm): Bathroom type:

Pop-up roof:

Front extension:

Chassis: Interior:

636/205/265 Single beds 194-190 × 196 Centre bathroom Option Not possible Fiat / Citroën Hygge





#### **590 DK**

Length/width/height (cm):

Bed (cm):

Bathroom type:

Pop-up roof:

Front extension:

Chassis: Interior: 598/206/278
Double bed 201×145
Compact bathroom
Not possible
Standard equipment
Ford
Kos







## Your living room on wheels.

When Dethleffs builds a camper van, you can be sure of premium quality, a perfect ambience and well thought-out solutions. After all, our designers live and breathe camping and therefore understand exactly what you want and need.











- **High-quality fabrics**, tasteful colour combinations and high-quality workmanship make the Globetrail a genuine Dethleffs. Flush-fitting windows are included as standard in the Ford-based vehicles.
- **Enjoy some (mobile) home cooking.** The kitchen makes optimal use of the available space. Thanks to a door that opens 180°, the large fridge is easily accessible from both outside and inside the vehicle.
- **Large compressor fridge** (84 l including 6 l freezer) at an ergonomic, easily accessible height. The kitchen includes an extendable, folding worktop for added convenience.
- **Large fridge with drawers** (90 l including 7 l freezer) on the front end of the kitchen unit. This layout also offers an unobstructed line of sight in the living area. The open-plan kitchen offers plenty of storage space with three drawers and a practical apothecary-style drawer.
- The **overhead lockers** provide plenty of space for your equipment.
- **Kitchen** with extra large, spacious and handleless drawers that include a central locking system (ambient lighting depends on the floor plan).



# Bathrooms as individual as you are.

Every camper has his or her habits.

At Dethleffs, we know this from our own experience.

That's why we don't just offer you one bathroom, but rather a selection of bathroom concepts to choose from – depending on the layout. From compact to spacious.

From simple to sophisticated.

Just the way you like it.

- **Fixed bathroom**: functional bathroom with large shower, storage options and mirror surfaces.
- **Stellantis compact bathroom**: extremely spacious thanks to the optimum room layout, plenty of room for showering.
- **Ford compact bathroom**: extremely spacious thanks to the optimum room layout, plenty of room for showering.
- **Centre bathroom:** dual use of the living room creates space for a large bathroom. With either an attractive fixed sink or a variable swivel sink, depending on the floor plan.











#### At home on the road.

There is no need to sacrifice comfort while on the road. Thanks to an optimal use of space and premium materials, the feel-good factor is guaranteed on every trip.





- **Double bed and oasis of relaxation** in one. Of course, with a real folding slatted frame.
- Large, extremely comfortable transverse bed with thick mattress. No need to stack the bed bases as they are foldable.
- The **standard overhead lockers** above the rear door provide additional storage space.
- The high-quality ergonomic **cup springs** adapt to the sleeper's spine in a tailored and precise manner. Naturally, the slatted frame is foldable for easy conversion from bed to storage space.
- **Sleep like a log:** the bed surface includes extensions at both ends that create a luxurious sleeping area.








## The details make the difference.

Our 17 years of experience in camper van construction reveal themselves in the myriad tiny details. The Dethleffs engineers know what really matters.

- **Standard lashing rings** keep your cargo safe while on the move. If necessary, you can even safely transport a washing machine!
- A practical feature of the Classic product line is the **rear shelf unit**, which ensures that everything you need is immediately to hand on arrival.
- Schuko **sockets** and USB charging ports.
- All manner of cooking utensils can be safely stowed inside the large, **spacious, handleless drawers** with manual central locking system.
- **Capacious**: the various fridge variants have a minimum volume of 84 l with a 3-star freezer.
- There is even room for a **storage compartment** inside the **raised floor**.
- The integrated wardrobes help you keep things neat and tidy and avoid creases in your holiday outfits.
- The **ambient lighting**, which also functions as an entrance light, increases safety and creates a welcoming ambience (depends on the layout).

















# The design.



Interior Hygge (Cape Town + Hygge)



White (standard)



Thunder Grey (Lanzarote Grey)



**Expedition Grey** (Campovolo Grey)



Artense Grey Metallic



Graphite Grey Metallic (Black Metallic)



16" alloy wheels: optional





Interior Kos (Noce Nagano + Camino)



Frost White (standard)



Magnetic Grey Metallic (option)



Grey Matter (option)



Obsidian Black Metallic (option)



16" alloy wheels: standard



## Classic Line equipment highlights – standard specification \*

#### **Stellantis:**

- + 16" steel wheels
- Basic exterior stickers
- Hygge interior
- Opening windows
- Storage rack at the rear
- Optional pop-up roof with two additional berths
- All-round overhead lockers (including at the rear)
- Midi Heki (70x50cm) in the living area





## Classic Line equipment highlights – standard specification \*

#### Ford:

- 16" alloy wheels
- Basic exterior stickers
- Kos interior
- Extended, 2-metre-long bed with cup-spring sleeping system
- Open cab design
- Handleless overhead lockers and kitchen cabinets
- Standard floor with storage compartments
- Compact bathroom with fixed sink
- Apothecary-style drawer in the kitchen



<sup>\*</sup> You can find the full standard specification in the separate technical information or online.





## The Dethleffs Globetrail Advantage.

Advantage highlights for Stellantis:



Choice of three different bathrooms (swivel bathroom, centre bathroom, comfort bathroom) 

High-quality **flush-fitting windows** 

Standard additional window on the left

**Ambient lighting** for a pleasant ambience

Truma CP Plus control panel

Swivel-out table top as standard 

The large awning creates a shady spot next to the vehicle, the awning light ensures a cosy ambience

**Bumper** matching the vehicle colour 

16" alloy wheels (18" tyres available via accessories)

Full exterior stickers

**Ergonomic rear pull-out** to store all the equipment

you will need on arrival at the campsite

**Depending on the layout:** ergonomic kitchen arrangement or an unobstructed line of sight in the living area - something for every customer

Your holiday home with up to five berths (pop-up roof only in the Stellantis and additional quest bed, optional)



## GLOBETRAIL



Bed extension for a sleeping area with a **length of at least two metres** 

**Headroom**: thanks to the double floor, all cables and pipes are routed underfloor and protected against the cold – stepless transition from the rear to the cab with 1.94-metre headroom

Comfortable **cup-spring sleeping system** 

High-quality **flush-fitting windows** 

**Easy bed conversion**: a large 87×47 cm shower area can be created in just a few easy steps for a relaxing shower experience

Large **awning** with 3.5-metre length

**Awning light:** dimmable exterior lighting creates a pleasant outdoor ambience

Front extension for an incredibly spacious interior

Truma CP Plus control panel

**LED spotlights** including touch function under the overhead lockers

Chassis highlights: **electric closing aid** on the manual sliding door, bumper matching the vehicle colour, fog lights, 16" alloy wheels, electrically adjustable and heated wing mirrors

## Overview.



#### 600 DS

Length/width/height (cm): Bed (cm): Bathroom type: Pop-up roof: Front extension:

Chassis: Interior:

599/205/265 Double bed 197×157-140 Swivel bathroom Option Option Fiat / Citroën Kos (option: Scandi)





#### 640 ES

Length/width/height (cm):

Bed (cm): Bathroom type: Pop-up roof: Front extension:

Chassis: Interior:

636/205/265 Single bed 195-179×197 Swivel bathroom Option Option Fiat / Citroën Kos (option: Scandi)







Length/width/height (cm): Bed (cm):

Bathroom type: Pop-up roof:

Front extension:

Chassis: Interior:

541/205/265 Double bed 197×132-118 Centre bathroom Option Option Fiat / Citroën Kos (option: Scandi)





#### 600 DR

Length/width/height (cm):

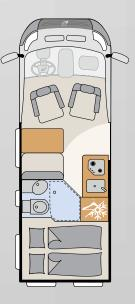
Bed (cm): Bathroom type: Pop-up roof:

Front extension:

Chassis: Interior:

599/205/265 Double bed 197×157 Centre bathroom

Option Option Fiat / Citroën Kos (option: Scandi)







#### **600 ER**

Length/width/height (cm):599/205/265Bed (cm):Single beds 191-176×197Bathroom type:Centre bathroomPop-up roof:OptionFront extension:OptionChassis:Fiat/CitroënInterior:Kos (option: Scandi)







#### 640 ER

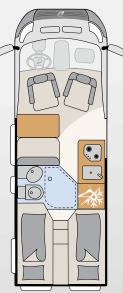
Length/width/height (cm): Bed (cm):

Bathroom type: Pop-up roof:

Front extension:

Chassis: Interior:

636/205/265 Single bed 194-190×197 Centre bathroom Option Option Fiat / Citroën Kos (option: Scandi)



#### 590 DC

Length/width/height (cm):

Bed (cm): Bathroom type:

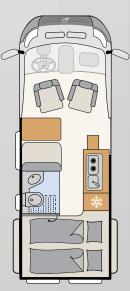
Pop-up roof: Front extension:

Chassis:

Interior:

598/206/278 Double bed 201×136-126 Comfort bathroom Not possible Standard equipment

Ford Kos





## Your living room on wheels.

Inside the Globetrail you can count on the usual high quality, cosy ambience and well thought-out living solutions from Dethleffs. After all, our designers live and breathe camping and therefore understand exactly what you need.











- **High-quality fabrics**, tasteful colour combinations and high-quality workmanship make the Globetrail a genuine Dethleffs.
- The half-dinette includes a table extension that can be positioned at **different angles** so that four people can sit comfortably.
- Large compressor fridge (84 l including 6 l freezer) at the front end of the kitchen unit for optimal access from inside and outside the vehicle.
- The handleless **drawers** offer plenty of storage space and are easy to open from both inside and outside the vehicle.
- The **comfortable work surface** can be extended thanks to the sturdy, fold-out worktop.
- **Ambient lighting** on the overhead lockers and kitchen drawers creates a cosy ambience.

# Three bathroom types – something for everyone.

All bathrooms offer sufficient headroom and a variety of shelves and high-quality fittings. This ensures that everyone can find the right bathroom for their needs – choose from the spacious swivel bathroom, the practical centre bathroom and the luxurious comfort bathroom.





- **Swivel bathroom**: the spacious bathroom with swivel wall offers extra freedom of movement when showering. The specially shaped swivel wall maximises the available space when showering without taking up space in the bathroom when the sink is in the useable position.
- **Centre bathroom:** dual use of the living room creates space for a large bathroom. With either an attractive fixed sink or a variable swivel sink, depending on the floor plan.
- **Comfort bathroom**: improved solution: the spacious bathroom can be converted into a large 87 × 47 cm shower area in just a few easy steps for maximum comfort when showering.











#### Sweet dreams.

There is no need to sacrifice comfort while on the road. A comfortable, spacious bed made of high-quality materials ensures total relaxation.





- **Double bed and oasis of relaxation in one.** Of course, with a real folding slatted frame. The overhead lockers include ambient lighting that creates a pleasant mood.
- Large, extremely comfortable transverse bed with thick mattress. No need to stack the bed bases as they are foldable.
- The **seating lounge can be converted** to create an additional berth.
- The high-quality ergonomic **cup springs** adapt to the sleeper's spine in a tailored and precise manner. Naturally, the cup-spring sleeping system can be easily folded away to create storage space or to use the large shower.
- **Sleep like a log:** the bed surface includes extensions at both ends that create a luxurious sleeping area.

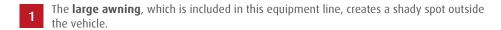






### Refined to perfection.

Spatial solutions and clever details, developed by campers for campers and integrated into each floor plan with great attention to detail. The hallmark of every variant: maximum practicality for a relaxed camping holiday.



- The **practical pull-out** makes changing gas bottles a back-friendly and easy process (option, depending on the layout).
- **Remote display next to the control panel.** The CP Plus included in this equipment line indicates when the gas bottle is empty. You can also switch from summer to winter operation.
- **Total sleeping comfort** thanks to the bed extension in all layouts as well as the cup-plate sleeping system (Ford).
- **Capacious**: all fridges, regardless of whether they are installed at the front or at an ergonomic height, have a volume of 84 litres including the freezer.
- **Extremely spacious** thanks to the exclusive and modern front extension, which extends from the seating lounge into the cab. Standard for Ford, optional for Fiat / Citroën, includes panoramic window.
- Even better: **the integrated spotlights** can be switched on and off by touch (depending on the layout).
- Chic and modern the **handleless overhead lockers** in the Globetrail feature bevelled edges and ambient lighting.
- **Stepless living room floor** with no tripping hazards and plenty of storage space inside the double floor. All cables and pipes are housed inside the double floor and are thus also protected from the cold (Ford).



















## The design.



Interior Kos (Noce Nagano + Camino)



Interior Scandi (Amberes Oak + Scandi)



White (standard)



Thunder Grey (Lanzarote Grey)



**Expedition Grey** (Campovolo Grey)



Artense Grey Metallic



Graphite Grey Metallic (Black Metallic)



16" alloy wheels





Interior Kos (Noce Nagano + Camino)



Frost White (standard)



Magnetic Grey Metallic (option)



Grey Matter (option)



Obsidian Black Metallic (option)



16" alloy wheels



## Advantage Line equipment highlights \*

Compared to Classic Line

#### **Stellantis:**

- + 16" alloy wheels
- Bumper matching the vehicle colour
- Black radiator grille, headlamp frame and skidplate (Fiat only)
- Techno trim
- Leather steering wheel and gear knob
- Steering wheel radio controls
- LED daytime running lights
- Full exterior stickers
- Kos interior
- Flush-fitting windows

- + Innovative rear pull-out
- Overhead lockers with ambient lighting
- Carpet on raised floor
- Awning light
- Swivel-out table top
- LED light strip in kitchen, overhead locker
- + Additional double USB charging port (above seating lounge, front left)
- + 230 V socket (seating lounge, overhead locker, front left)
- 12 V socket in the bed area (e.g. for cool box)
- Rear window on left side
- Awning
- Truma CP Plus control panel



<sup>\*</sup> You can find the full standard specification in the separate technical information or online.

## Advantage Line equipment highlights \*

Compared to Classic Line

#### Ford:

- Storage compartments in the double floor
- Double floor without tripping hazards
- Comfort bathroom with extendable shower
- Wooden grate in the shower
- Variably extendable work surface
- Awning
- Electric closing aid on the sliding door
- Truma CP Plus control panel
- Full exterior stickers
- Air conditioning
- Bumper matching the vehicle colour
- Fog lights
- Electrically adjustable, heated wing mirrors
- Swivel-out table top
- Overhead lockers with ambient lighting, dimmable
- Additional double USB charging port (seating lounge)
- Additional 230 V socket (seating lounge)
- Additional 230 V socket (bed area)



<sup>\*</sup> You can find the full standard specification in the separate technical information or online.






## Our special extras.

Even though the Globetrail comes with an extensive range of equipment, every camping enthusiast has his or her own personal preferences.

With our wide range of optional equipment and a carefully matched and tested range of original accessories, Dethleffs offers many useful and comfort-enhancing accessories that let you get even more from your Globetrail.

Developed and approved by our engineers and staff. By campers for campers.





### The family-friendly Globetrail.

Our innovative folding roof lets you extend the available living space by creating an additional bedroom on the upper level - with sensational panoramic views.

- A different kind of panorama. The openable **panoramic window** provides a loft-like ambience with more daylight. The matching roof lining with all-round LED lighting creates a homely atmosphere even after sunset.
- The **canvas walls in the folding roof** allow different degrees of darkening from completely closed to an open "convertible" version (see Fig. 4).
- Enjoy a **clear view of the starry sky** while staying fully protected thanks to a finemesh mosquito net that also lets you feel the cool evening air.
- **Sleep even better!** The high-quality, 6-cm-thick cold foam mattress comes in a standard size of 209×143 cm. The base consists of optimally matched real wood slats which also provide ventilation for the mattress.











### It's a perfect fit!

For Globetrail models on a Fiat/Citroën chassis.

- Black gloss 18" **alloy wheels** lend your Globetrail an individual touch.
- The made-to-measure driver's cabin carpet directly adjoins the standard living area carpet for an even cosier ambience in your vehicle.
- The **dashboard cover** with insulating function protects the dashboard from harmful UV radiation in summer and retains the heat in winter.
- **Thermal insulation** for the rear doors. Keeps the heat in and the cold out. Or vice versa. The folding function allows free access to the rear garage at all times.
- Multifunctional holder including suction cup holder and table leg extension lets you use the table outdoors (e.g. as a bar). It can also be used inside the vehicle as a towel holder or clothes rail.
- **Mosquito net** for the rear doors. Provides lasting protection against uninvited visitors.
- **Shower grid** in matt black for the Globetrail 600 DS/600 DK and 640 ES/640 EK.
- **Sunblind** for the front and side windows.
- **Dethleffs Multimedia Package**: ZENEC Z-E3766EHG navigation device including navigation software for camper vans and matching reversing camera including LED light and motion detector.

You can find more accessories for your Globetrail online at www.dethleffs-original-zubehoer.com





















### It's a perfect fit!

For Globetrail models on a Ford chassis.

- **Safe:** if your valuables are well protected, a visit to the beach becomes even more relaxing.
- **Thermal insulation** for the rear doors. Keeps the heat in and the cold out. Or vice versa. The folding function allows free access to the rear garage at all times.
- **Mosquito net for the side sliding door** provides reliable protection against mosquitoes and other insects.
- The driver's cabin carpet for vehicles with manual or automatic transmission is tailormade and creates a pleasant, homely atmosphere.
- **Additional children's bed** for the cab: this travel cot is quick to set up, takes up little space and is ideal for small children.
- "Totally black" bike rack for attachment to the rear doors; holds two bicycles; an extension kit for a third bike is optionally available.
- **Shower head holder for outdoor shower:** simply hook in the shower hose and you're
- Naviceiver ZENEC Z-N965: the Zenec navigation system, including Dethleffs start screen, brings the most advanced navigation and innovative multimedia to your motorhome.







You can find more accessories for your Globetrail online at www.dethleffs-original-zubehoer.com













